

Summary Feedback

ST1: Two Year Teaching Programme

Session 2.5: MSK for FRCR 2B

(a) Bone Tumours & Mimics - Part 5 (b) Congenital

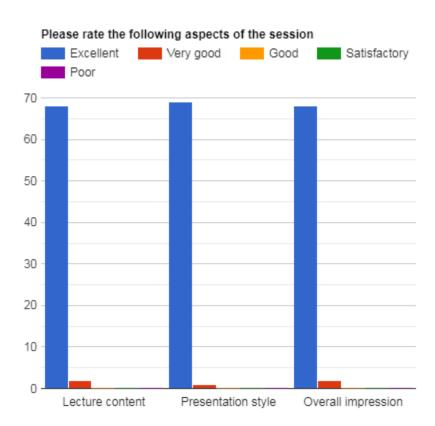
(15th July 2021)

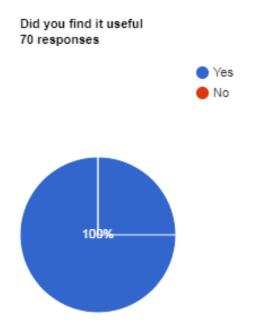
Delivered By:

(Sami Khan)

Summary Points:

- ST1 teaching session 2.5: 3 hours teaching time
- Total Attendees: 374 from 34 Countries (Aruba, Bahrain, Bangladesh, Canada, China, Egypt, Ghana, Hong Kong, India, Iraq, Kenya, Kuwait, Malaysia, Myanmar, Namibia, Nepal, Nigeria, Oman, Pakistan, Qatar, Saudi Arabia, South Africa, Sri Lanka, Sudan, Tanzania, Trinidad and Tobago, Turkey, UAE, UK, Ukraine, USA, Yemen, Zambia, Zimbabwe).
- Total feedback received from 70 participants





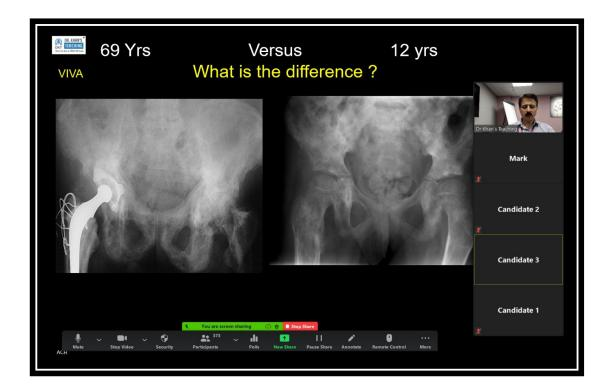
Testimonials

- Excellent and very useful lecture. Thank you Dr Khan for devoting so much time and effort to providing such valuable and easily accessible teaching. Much appreciated (UK).
- I can't believe how lucky we are to be able to access this amazing resource. Dr Khan is so kind and patient and calm. and can read us like a book i.e he knows exactly where we struggle and what we are thinking (UK).
- "Wonderful source of teaching especially especially for underprivileged areas of the world regarding radiology teaching!" (Pakistan).
- Thank you so much I enjoy your teaching a lot and find it extremely helpful (UK).
- "Extraordinary. Thanks alot Dr Sami" (Nambia).
- Very useful high standards lectures that are of very high-quality competing with expensive online courses that are of less quality courses (Bahrain).
- Dr Khan's overall patient but strict manner is excellent. Highlight of my week (UK).
- Great lecture series as usual! Thank you for giving a heads up on the material that is due to be covered (UK).
- Excellent teaching (Pakistan).
- Awesome (India).
- Excellent teaching by Dr. Sami Khan. Great amount of hard work by his team (India).
- Wonderful (UAE).
- Amazing (Nigeria).
- Extremely helpful lecture (Malaysia).
- Excellent. Super se b ooper (Pakistan).
- Thank you Dr. Khan!! (UK).
- Excellent. I am glad I attended despite the nice weather outside (UK).
- Very useful! Thank you so much (UK).
- Excellent as always (Bangladesh).
- Very helpful (UAE).
- Lovely presentation (Kenya).

- Very useful and interesting session (Pakistan).
- Excellent and very informative session (Pakistan).
- Good teaching techniques (Saudi Arabia).
- Excellent. Appreciate your efforts all (Sudan).
- Excellent job sir (Pakistan).
- Excellent as always! (UK).
- Excellent with great respection (Yemen).
- Great teaching (Pakistan).
- Everything good (Pakistan).
- Impressive so far (Kenya).
- Thank you very much sir (Pakistan).
- Great syllabus and explanations (UK).
- I'm exposed to lots of cases with many Aunt Minnie radiographs (Malaysia).
- Best (Pakistan).
- Great case based teaching and logical explanations (UK).
- Excellent session (Pakistan).
- As always good engaging session (Pakistan).
- Great explanations of key findings and differentials (UK).
- Excellent! (UK).



Session 2.5: MSK for FRCR 2B- (a) Bone Tumours & Mimics - Part 5 (b) Congenital



======XX======XX==========